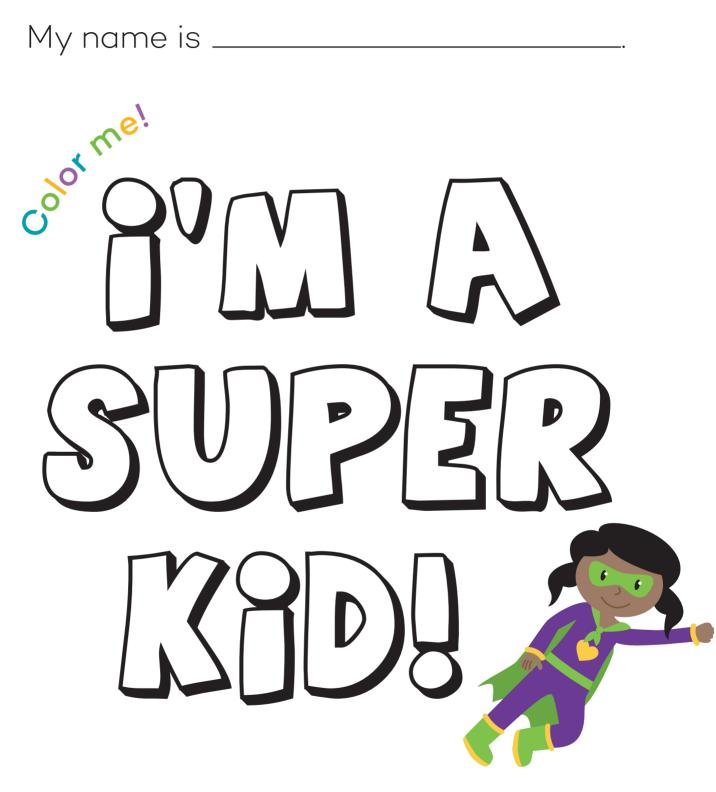
HAPPY TO BE ME!





Activity Book

I am good enough.



No one is perfect. I just have to be ME!

I can try again.

It's OK to make a mistake.

If I do something that doesn't work the right way, I'll:

- Ask a grown-up for help
- Learn from my mistakes
- Stay positive
- Try something different




My words matter.	
Fill in the blanks with your examples.	BC C C C
I feel	
I need	
I like it when	
l don't like it when	
Ithink	

Breathe deep and calm down.

When I feel frustrated, there are things I can do to calm down and feel better.



How do you know when you're frustrated? You might feel your heart beat faster, you may feel angry or like you want to cry, or your face might frown. Color the picture that looks frustrated!



Now, pick one of the pictures on this page. Choose the picture that shows one thing you will do when you feel frustrated. It's OK to color more than one picture.

Color the picture with all of your favorite colors!



Find a friend to play with \smile




Breathe slowly in through your nose and out through your mouth (like you're trying to blow a giant bubble)



• Ask a grownup for help



Sing a song 🌙




. Draw your own picture

My feelings matter!

No matter how you might be feeling, **your feelings are important** because they help you get to know yourself. Your feelings are also important to the people who care about you. **It's OK to tell someone how you feel** and to need help dealing with your feelings.

Color the picture that shows how you are feeling now.



What should you do if someone picks on you?

When someone is mean to you, makes fun of you, or hurts you he or she may be called a bully.

If I am being bullied, I promise to...

□ **Tell an adult** — a parent, grandparent, aunt or uncle, godparent, teacher, coach, school counselor, or principal.

Bullying hurts others and can make kids feel scared. If you think you are being bullied, tell someone you trust, like a grownup.

\Box Don't be a bully back

Try to be calm. You can tell the bully to stop what he or she is doing or simply walk away.

\Box Avoid being alone

Try to only do things where other students, teammates or teachers will be:

- Go to the bathroom when the class goes together, or get a hall pass to go when it will be safer.
- Eat lunch in a group.
- Sit near the front of the bus.
- If you know a bully will be where you normally walk to lunch or class, try to use another hallway.

NameGro	ade
---------	-----

Signature _____

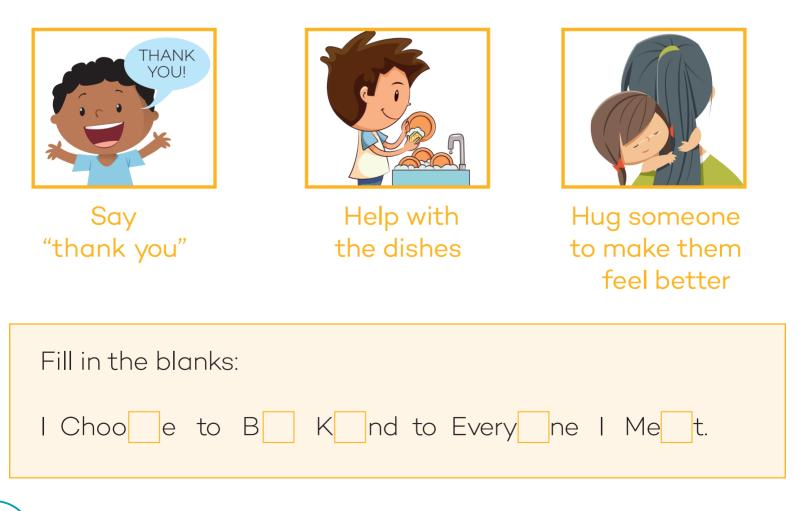
I am a kind kid!

Going out of your way to be kind to others counts, plus it's really cool! Think of the last time someone did something kind for you. How did you feel?



Being kind makes you and the other person feel happy and important.

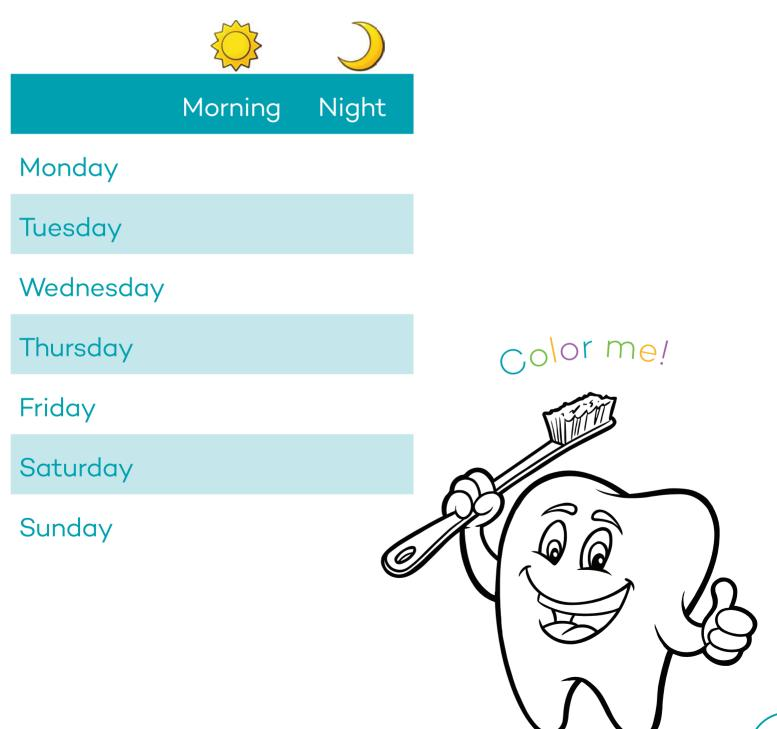
Circle the picture of a kind thing you will do this week.



I brushed myteeth today!

Check 🗸 the box each time you brush and floss your teeth.

Keep brushing and flossing your teeth twice a day, every day and see your dentist twice a year. When you take care of your teeth, it helps your whole body!





is for Exercise

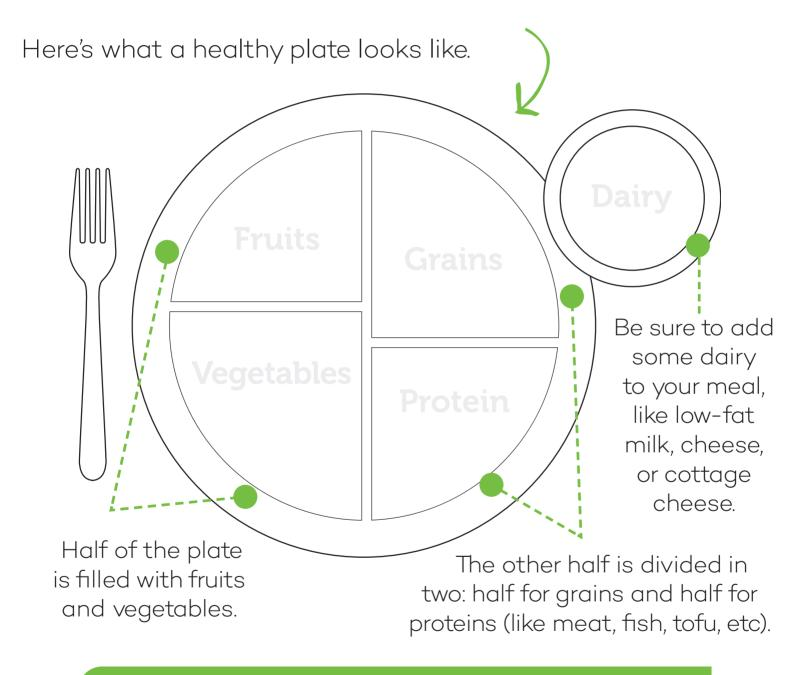
	• •		•
My fav	orita.	cona	10.
I''IV IUV		SUIN	13.
/		U U	-

My favorite activity is:

Exercise can be fun, plus you can do it anywhere! Turn on your favorite song and start dancing to the music! Do this for the entire song. Just keep moving!

I choose healthy plates.

When I eat healthy meals, I feel better and I have more energy to do the things I like to do such as play with my friends!



Draw and color in all of your favorite foods for each food group.

Healthy Plate Tips:

- Eat more fruits and veggies. Make half of your plate fruits and vegetables. Do this at every meal, everyday!
- Try whole grains. Ask for oatmeal, whole-wheat breads, or brown rice at meals
- Re-think your drink. Drink water, skim milk or low-fat milk instead of sugary drinks.
- Focus on lean protein. Choose protein foods like beans, fish, lean meats, and nuts.
- Slow down on sweets. Eat sweets, like cakes or cookies, once in a while and in small amounts. Watch out for sneaky sugars like those in sugary drinks, cereals, and yogurts.

14











Water is **BEST**

I can be healthy and hydrate my body with water. Water is the best way to stay hydrated!


Kids need 4 to 6 cups a day to be healthy!







0

 $() \circ$



Draw a happy face on each glass of water you will drink today.





Time to Sleep

Doing the same things each night before you go to bed is called a routine. A **routine** helps you fall asleep faster, sleep better, and feel better. Plus, getting your rest will help your body and mind be healthy, strong, and **happy**!

My Healthy Bedtime Plan

What is my bedtime routine?

STEP 1:

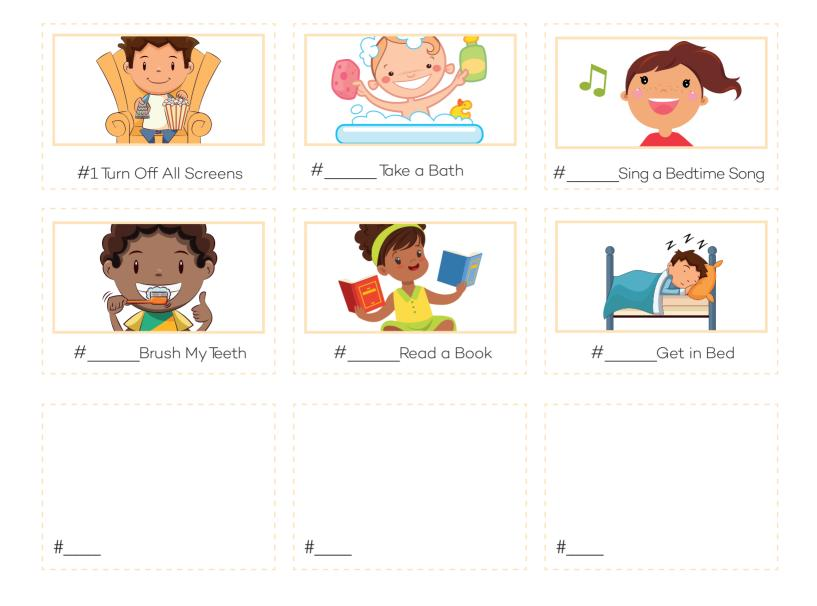
The first thing you should always do at night is turn off all screens at least 1 hour before going to bed. Screens are things like TV's, computers, tablets, cell phones and video games. Your last step should be to get into bed.

STEP 2:

Pick 4 or 5 things to do every night and put them in the order that you will do them. This order will be your bedtime routine. You can pick from the boxes on the next page or draw your own.

Write down your routine in order:

- 1. Turn off all screens
- 2.
- З.
- .
- 4.
- 5.



My bedtime i	s at this time	_
,		-

I need to start my routine at this time _____



We're Here for YOU!

To learn more or to get help with your child's health and well-being, call us at **1-800-578-0603**. TDD/TTY users may call **711**.





HLTH04345 INT APP_11/6/2020